

CREDENTIAL ENROLLMENT TUTORIAL:

HOW TO CREATE ACCOUNTS AND ENROLL IN PROGRAMS

Credential Enrollment

Congratulations! You are showing your dedication to your career by choosing to enroll in one of NAAEI's Credential programs.

Enrollment is a two-step process:

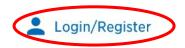
- 1. Creating or identifying your NAA login
- 2. Completing the credential enrollment form



Step 1: Identify your NAA User ID

If you have already visited the NAA website, you should have an NAA User ID and password. If not, you can create one. Either way, your first step is to click on the Login/Register button at the top of the NAA website homepage (www.naahq.org).










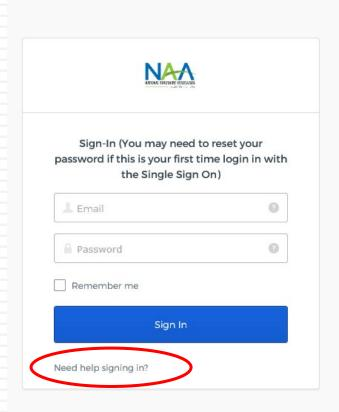








Sign-in with your National Apartment Association (NAA) account to access NAA Website



On the following page, you will have two options.

- 1. Sign into your existing account (with the ability to reset your password if you don't have it); or
- Create a new account.

To create a new account, click "Need help signing in?" at the bottom of the page.



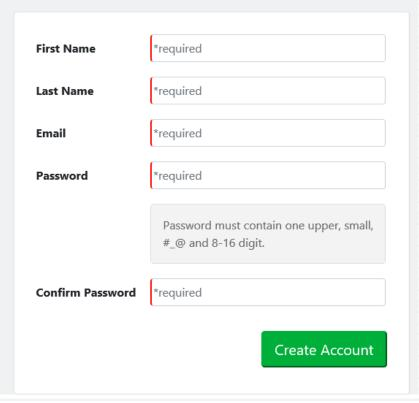
Then click Create an Account.

NUTDOR STATEMENT				
Sign-In (You may need password if this is your first the Single Sig	time login in with			
1 Email	0			
Password	0			
Remember me				
Sign In				
Need help signing in?				
Reset My Password				
Create an Account				
For Help, please contact NAA at	833-866-0622			



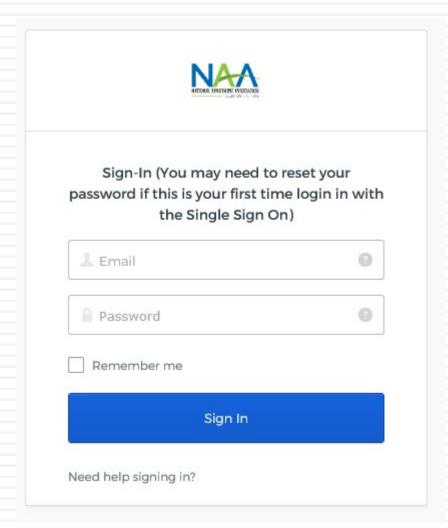
Create My Account

Please provide some information to create your account.



Fill out your name, email address and password to create your account. Click the green Create Account button.





Once you have created your account, you will be returned to the Sign-In page. Enter your email and password to sign into your account.



You will be taken back to the home page. Click Member Section and then Account Information.



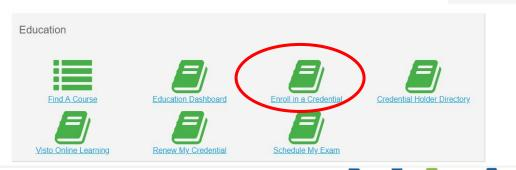


On the Personal Snapshot page you may edit your profile, complete additional personal information and check your orders and registrations. Your NAA ID is listed on this page. To start the enrollment process, click My Education Institute and then Enroll in a Credential.

Personal Snapshot

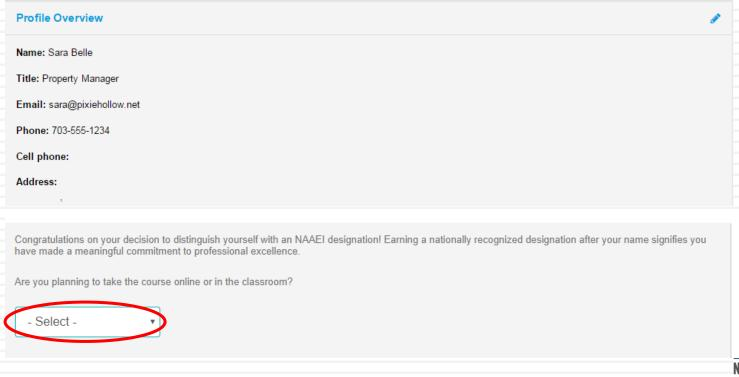
view your latest notifications and	snapshots of your profile.
My Profile	Company
Edit Mv Profile	Summary of your current company affiliations
My Education Institute	National ID
My Orders	Full Name
INITY OTUCIS	Title
My Registrations	Phone
Affiliate Portal	Mobile
711111111111111111111111111111111111111	Email
Click & Lease	Shipping Street
NAA Home	Shipping City
	Shipping State/Province
NAA Upcoming Events	Shipping Zip/Postal Code
	Chinning Country

Your Education Overview

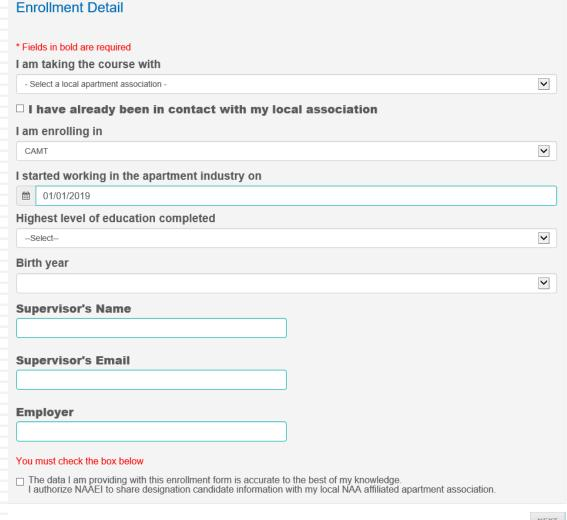




The form will pre-populate with your account information. The first question asks you to select whether you are taking the course online through Visto or in the classroom.







You will then be prompted to complete the following form. Choose the appropriate training <u>provider (your local</u> apartment association, college or university). Enter your industry start date to record your employment experience.

Click "Next" at the bottom of the form.



NEXT

Confirm Enrollment Information

Profile Overview

Name: Amy Monaghan

Title:

Email: amymallen001@gmail.com

Phone:

Cell phone:

Address:

Enrollment Detail

I am taking the course with

Western Technical College

I have already been in contact with my local association

No

I am enrolling in

CAMT

I started working in the apartment industry on

01/01/2019

Highest level of education completed

High School or GED

Birth year

1974

Supervisor's Name

Supervisor's Email

Employer

form, you will see a summary page where you can confirm that your information is correct. To complete the enrollment, click Submit at the bottom of the screen.

Once you complete the





Congratulations! You are now enrolled in a credential program. On your dashboard, you will see a confirmation of your enrollment and a list of any other programs you may currently be enrolled in. An email confirmation of your new enrollment will be sent to the email address you have listed in your account.

ou have been er	nrolled in the CAMT program.			
Enroll in a new	program <u>here</u>			
Current Prog	rams			
Program	Enroll Date	Thru Date	Status	
CAMT	September 3, 2019	September 2, 2020	Enrolled	VIEW



Account Access

To access your account at any time, log into the NAA website using your email address and password. When you reach the home page click the Member Section button to view a dropdown list. Click Account Information to return to your dashboard.



